

The Future of Fume Extraction



# **FEATURES**

- Clear & informative graphic display
- Highest grade HEPA and carbon technology
- · Automatic electronic flow control maintains a constant extraction rate even as the filter blocks
- Gas and particle sensors to warn the operator
- Adjustable airflow

## **SPECIFICATIONS**

Voltage	120v	230v
Volume Part Number	0LX4013D	0LX4010D
Vacuum Part Number	080411ID	080410ID
Wattage	1.2kW	1.2kW
Frequency	50Hz / 60Hz	50Hz / 60Hz
Cabinet Height	1070mm	1070mm
Cabinet Width	465mm	465mm
Cabinet Depth	528mm	528mm
Cabinet Weight	60kg	60kg
Sound Level	<60dBa	<60dBa
Airflow	456m3/h	467m3/h

# INCLUDED AS STANDARD...

## **FILTERS**



**Main Filter** Code 113505

**Description** HEPA/Chemical



**Pre-filter** Code 111057

**Description** F6 Labyrinth

#### Find out more:



www.purex.co.uk



purex@purex.co.uk



**+44 (0)1405 746030** 

# **CONNECTION KIT**

Connection kit is included see overleaf for options

## **OPTIONS**

## Main Filter

Code:	Description:
113505H	HEPA/Chemical (Hydrophobic)
113579	HEPA/Twin Chemical
113668	HEPA/Twin Chemical
113512	HEPA/Chemical (Cleanroom)
113669	HEPA/Chemical (Cleanroom)
113508	Chemical
113809	HEPA

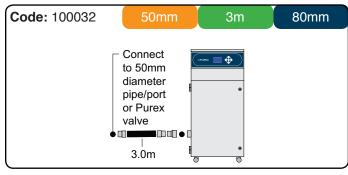
#### **Main Filter**

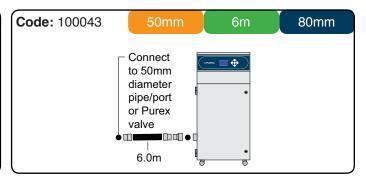
Code:Description:113662Chemical Special113505PChemical Special

#### **Pre-filter**

Code: Description: 111097 F8/F9 Labyrinth

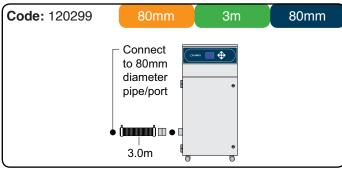
#### **Connection Kits**

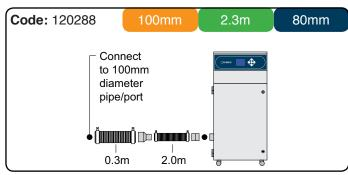


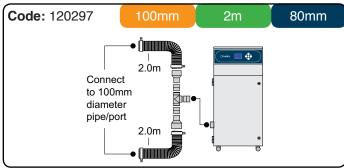


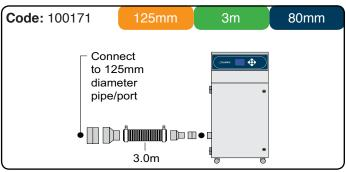
Purex Inlet

Diameter









If you do not see a connection kit that fits your machine or pipework, please contact Purex or your representative

#### Interfacing



Interfacing can remotely start the Purex machine when the connected machine starts.

Interfacing can also warn the connected machine when the Purex machine is in alarm.

Take a look through our Interfacing Guide to see our extensive range of options



Purex International Limited QWP House, Island Drive Capitol Park, Thorne Doncaster, UK DN8 5UE